

STUDENT REPORT

FIRSTNAME LASTNAME-ELAMATH

STATE ID# 0123456789

SCHOOL NAME (5678) DISTRICT NAME (1234)

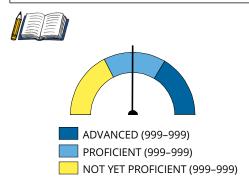
SPRING 2021 GRADE 6

The State of Iowa is committed to delivering a high quality assessment for its students. The Iowa Statewide Assessment of Student Progress (ISASP) is aligned with the Iowa Core Academic Standards.

These results will provide educators, parents, and students important information about student performance that can be used to guide learning to best help each student. More information about your student's achievement level scores can be found at http://iowa.pearsonaccess.com/performance-levels/.

Overview of how FIRSTNAME performed on the ISASP

ENGLISH LANGUAGE ARTS TOTAL Scale Score: 498 Achievement Level: PROFICIENT



The English Language Arts (ELA) Total scale score is the combination of your Reading (999) and Language/Writing (999) scale scores.

A student at this level has the knowledge, skills and abilities to be proficient in ELA. This may include the ability to read, comprehend and analyze literary and informational texts. This may also include the ability to write coherent pieces that are appropriate, organized, and use standard English.

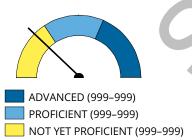
MATHEMATICS

Scale Score: 427

Achievement Level: **NOT YET PROFICIENT**



A student at this level has not demonstrated the knowledge, skills and abilities to be proficient in Mathematics.



DOMAIN SCORES

Domain scores can provide insight into your student's strengths and opportunities for improvement. In the tables below your student's domain scores are displayed as the percent correct in each category. The ◆ (diamond) indicates the district Average Percent Correct for each domain.



ELA-LANGUAGE/WRITING Domain Scores	Studen	ıt's Percen	t Correc	t		
Research to Build and Present Knowledge	37%			•		
Production and Distribution of Writing	83%			•		
Text Types and Purposes	36%			*		
Conventions of Standard English / Knowledge of Language	88%			♦		
Vocabulary Acquisition and Usage	42%			•		
		0 2	5	50	75	100

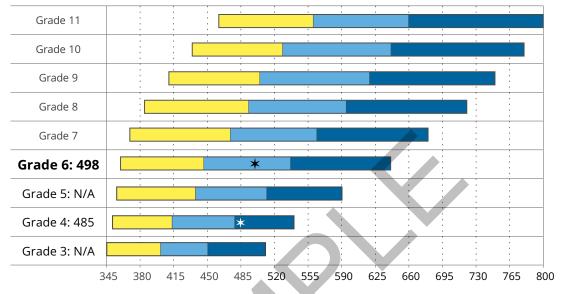
MATHEMATICS Domain Scores	Student's Percent Correct					
Ratios and Proportional Relationships	40%		•			
The Number System	60%		•			
Expressions and Equations	80%		•			
Statistics and Probability	48%			}		
Geometry	57%		•			
		0 2	25 5	50	75	100

GROWTH

Growth is determined by comparing a student's scale score from a previous year with this year's scale score. The bar graph below displays the range of scale scores associated with each achievement level for the grades in which the ISASP is administered. Your student's scale scores are marked on the corresponding bar graph with a \star (star).

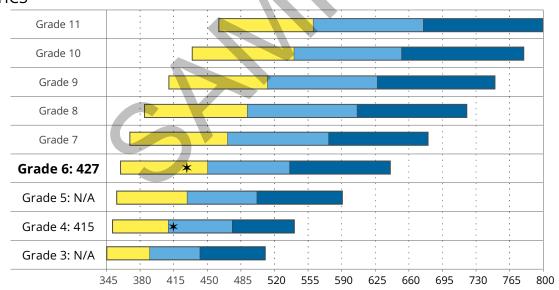
ENGLISH LANGUAGE ARTS





MATHEMATICS

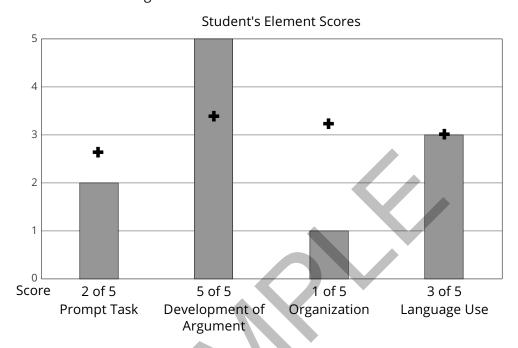




// V

WRITING RUBRIC SCORES

Your student's essay was scored on four independent elements of writing: Prompt Task, Development, Organization, and Language Use. Specific descriptions of each score point associated with each element may be found online (http://iowa.pearsonaccess.com/rubrics/). The graph shows the scores your student earned on each element. The **+** (plus) indicates the district Average Score for each element.



DEPTH OF KNOWLEDGE (DOK)

Each item on the ISASP is identified with a depth of knowledge (DOK) level. DOK, or cognitive complexity, reflects the type and level of thinking and reasoning required of students when interacting with a particular item. The table displays a fraction indicating the points your student earned out of the total points possible in that DOK level.

Student's Points Earned / Total Points Possible

1	ELA- READING	ELA - LANGUAGE/ WRITING	MATHEMATICS
Essential Competencies (DOK 1)	7/10	6 / 12	6 / 18
Conceptual Understanding (DOK 2)	10 / 17	7 / 13	5 / 11
Extended Reasoning (DOK 3)	4/7	3/8	3 / 10